

MORNING MANTRA





BEARS

WHAT'S FALLI



Daily Derivatives & Market Report

MAY 17, 2024

MARKET COMMENTARY



After making cautious start, Indian equities held the gains till the end of the session, with the Sensex and the Nifty ending above their crucial 73,900 and 22,450 levels. Investors turned their focus towards fifth phase of voting of Lok Sabha Election 2024 in Mumbai. Buying was witnessed in Metal sector's stocks. As for broader indices, the BSE Mid cap index and Small cap index ended with gains of over a percent.

Markets made slightly positive start, soon turned volatile following the broadly negative cues from global markets overnight and weakness in Asian counterparts, as traders pondered the near term US monetary policy path after Federal Reserve officials suggested that interest rates may need to stay higher for longer even as inflation shows early signs of easing. However, markets managed to gain traction, as traders took some support with Federation of Indian Export Organisations (FIEO) President Ashwini Kumar's statement that the country's merchandise exports are expected to increase about \$60-70 billion to \$500 billion by the end of FY25 on account of gradual improvement in global demand. In 2023-24, exports dipped over 3 per cent to \$437.1 billion. He also said the country's services exports are also likely to reach \$390-400 billion this fiscal. In afternoon session, indices maintained their gains, as sentiments were positive after private report said India registered 'very robust' economic growth performance and has become an alternative investment destination for many western companies as 'less and less' foreign investment is going into China. Besides, support came in as Economic Advisory Council to the Prime Minister (EAC-PM) member Sanjeev Sanyal said India will be a \$4 trillion economy in 2024-25 and surpass Japan by early next fiscal to become the world's fourth largest economy. Markets remained higher in late afternoon session. Traders took note of Credit rating agency, Crisil in its latest outlook report 'Imports widen trade deficit' has said that the near-term challenge to India's exports owing to the geopolitical uncertainties seems to have been limited so far but remains a key monitorable.

On the global front, European markets were trading lower dragged by declines in technology and industrials stocks, with investors looking forward to euro zone inflation data for some clarity on the path for interest rate cuts by the European Central Bank beyond June. Asian markets ended mixed as China stimulus hopes offset interest-rate worries and mixed data from China. Back home, rating agency ICRA in its latest report has said that air passenger traffic in India is expected to see a healthy growth of around 8-11 per cent year-on-year to around 407-418 million in FY2025, supported by strong pick-up in both leisure and business travel, improving connectivity to newer destinations in the domestic segment and the continued uptick in international travel.

MARKET SELFIE



MARKET SUMMARY

Domestic Indices	Close	Points	% Change
SENSEX	73917.03	253.31	0.34
NIFTY	22466.10	62.25	0.28
MIDCAP	42841.10	498.42	1.18
SMLCAP	47591.67	651.75	1.39
BSEFMC	19851.78	52.31	0.26
HEALTHCARE	35450.40	38.98	0.11
AUTO	53086.76	937.99	1.80
POWER	7552.98	53.30	0.71
REALTY	7825.21	128.98	1.68
BSE IT	34178.26	-254.88	-0.74
BANKEX	55003.90	200.73	0.37
OIL GAS	28783.21	339.50	1.19
METAL	32468.58	479.21	1.50
INDIA VIX	19.80	-0.20	-1.00

ADVANCE - DECLINE

Index	Advance	Decline	Unchanged
NSE	1883	812	51
BSE	2345	1479	115

MARKET TURNOVER (₹ in Crs)

Segment	Current	Previous	Net %
BSE CASH	7557	7213	5
NSE CASH	112105	117014	(4)
NSE F&O	15727172	52513495	(70)

KEY INDICES RATIOS

INDEX	P/E	P/B	Dividend Yield
NIFTY	21.47	3.94	1.25
SENSEX	23.61	3.55	1.25

KEY NUMBERS TRACKER



FII – DII ACTIVITY IN CASH SEGMENT (₹ in Crs)

FII-DII*	Buy	Sell	Net
DII	11657	10100	1556
FII	15821	14204	1617

Note: FPI & DII Figures are provisional

FII ACTIVITY IN DERIVATIVES SEGMENT (₹ in Crs)

FII	Buy	Sell	Net
Index Futures	3404.88	2790.63	614
Index Options	1169356.01	1184607.01	(15251)
Stock Futures	23992.34	24918.87	(927)
Stock Options	47993.74	47623.81	370

PUT-CALL RATIO

Index	Current	Previous
NIFTY	1.24	1.18
BANK NIFTY	0.95	0.88

DOLLAR INDEX	(
--------------	---

Current	Previous	% Change
---------	----------	----------

|--|

Dollar Index

1	04	4.7	73	

10-YEARS G-SEC YIELD

Country	Current	Previous	% Change
INDIA	7.077	7.086	-0.13
USA	4.344	4.353	-0.25

KEY COMMODITIES TRACKER (in \$)

Commodity	Current	Change Points	% Change
Gold	2388.44	10.76	0.45
Silver	29.77	0.11	0.38
Crude-Oil	79.28	0.05	0.06
Brent-Crude	83.31	0.04	0.05

CURRENCY FUTURES & INDEX TRENDS TRACKER



CURRENCY FUTURES

Expiry	Close	Change Points	% Change
29 MAY-24 USD-INR	83.38	-0.14	-0.17
29 MAY-24 EUR-INR	90.40	-0.38	-0.42
29 MAY-24 GBP-INR	105.55	-0.22	-0.21
29 MAY-24 JPY- INR	53.57	-0.39	-0.72

INDICES – SUPPORT-RESISTANCE-PIVOT LEVELS

Index	Close	S2	S 1	Pivot	R1	R2
NIFTY	22466	22281	22374	22438	22530	22594
SENSEX	73917	73205	73561	73816	74172	74427
NIFTY FUTURES	22498	22346	22422	22484	22560	22622
BANK NIFTY	48116	47591	47853	48021	48283	48451
CNX IT	33382	33097	33240	33503	33645	33909
CNX MIDCAP	51605	51061	51333	51481	51753	51901
CNX SMALLCAP	16871	16609	16740	16813	16944	17018
INDIA VIX	19.80	18.33	19.06	19.72	20.45	21.11
		1		1		I

INDEX TREND ANALYSIS

Index	Daily	Weekly	Monthly
NIFTY	NEUTRAL	Buy	Buy
SENSEX	NEUTRAL	Buy	Buy
NIFTY FUTURES	NEUTRAL	Buy	Buy
BANK NIFTY	Buy	Buy	Buy
CNX IT	NEUTRAL	SELL	Buy
CNX MIDCAP	Buy	Buy	Buy
CNX SMALLCAP	Buy	Buy	Buy
INDIA VIX	Buy	Buy	NEUTRAL


SECURITIES BAN IN F&O TRADES FOR 18-05-2024

ABCAPITAL, BALRAMCHIN, BANDHANBNK, BIOCON, BSOFT, GMRINFRA, GRANULES, HINDCOPPER, IDEA, INDIACEM, PEL, SAIL, ZEEL



NIFTY

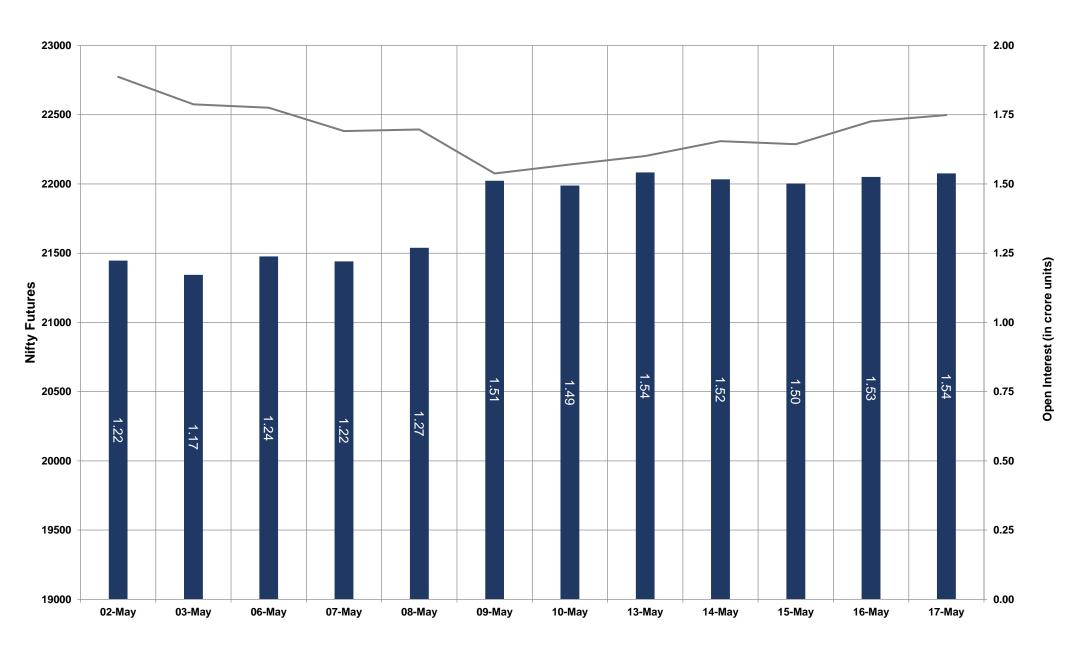


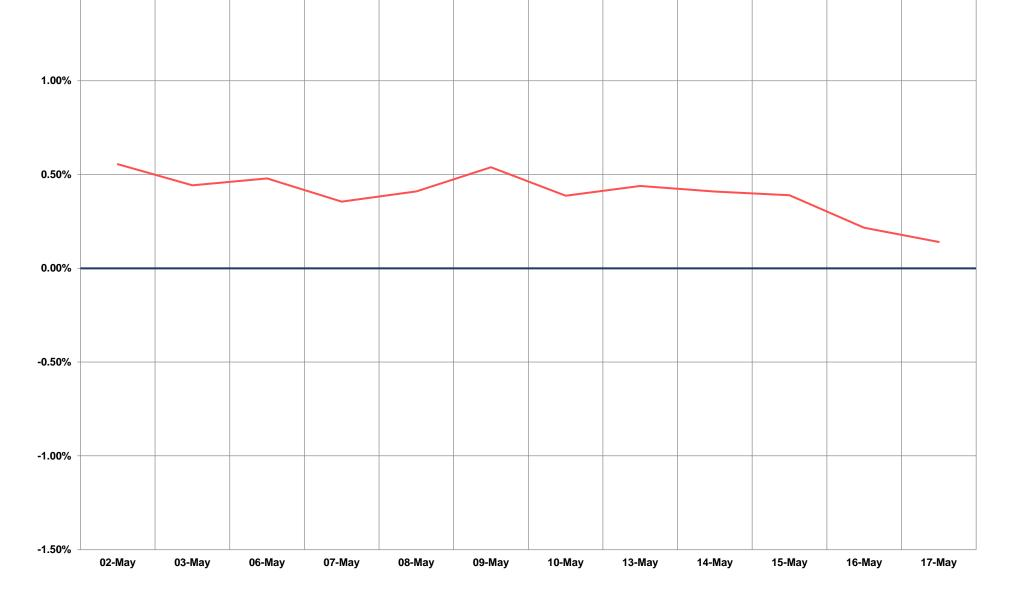


- Nifty Cash = 22466.10 (0.28%)
- Resistance levels = **22500** and **22630**
- Support levels = 22390 and 22280



NIFTY FUTURES

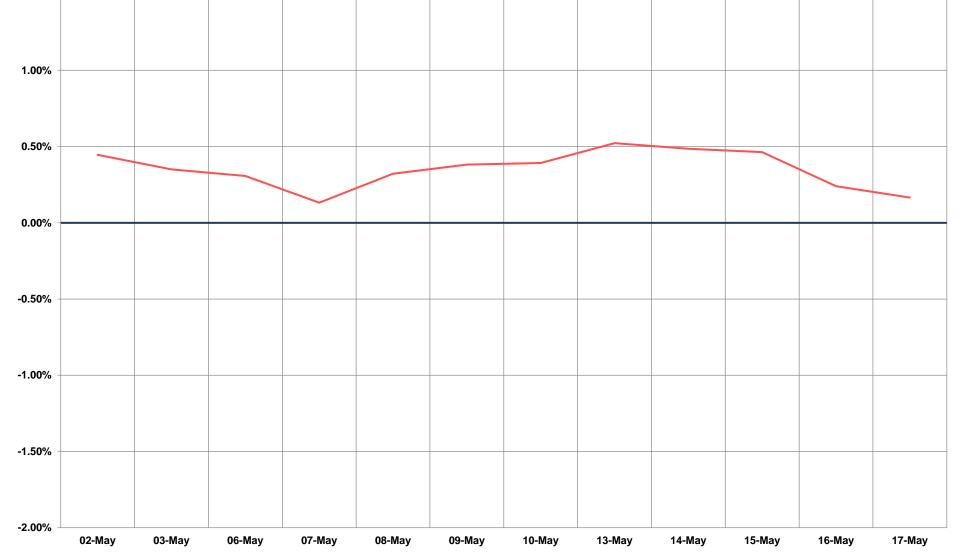






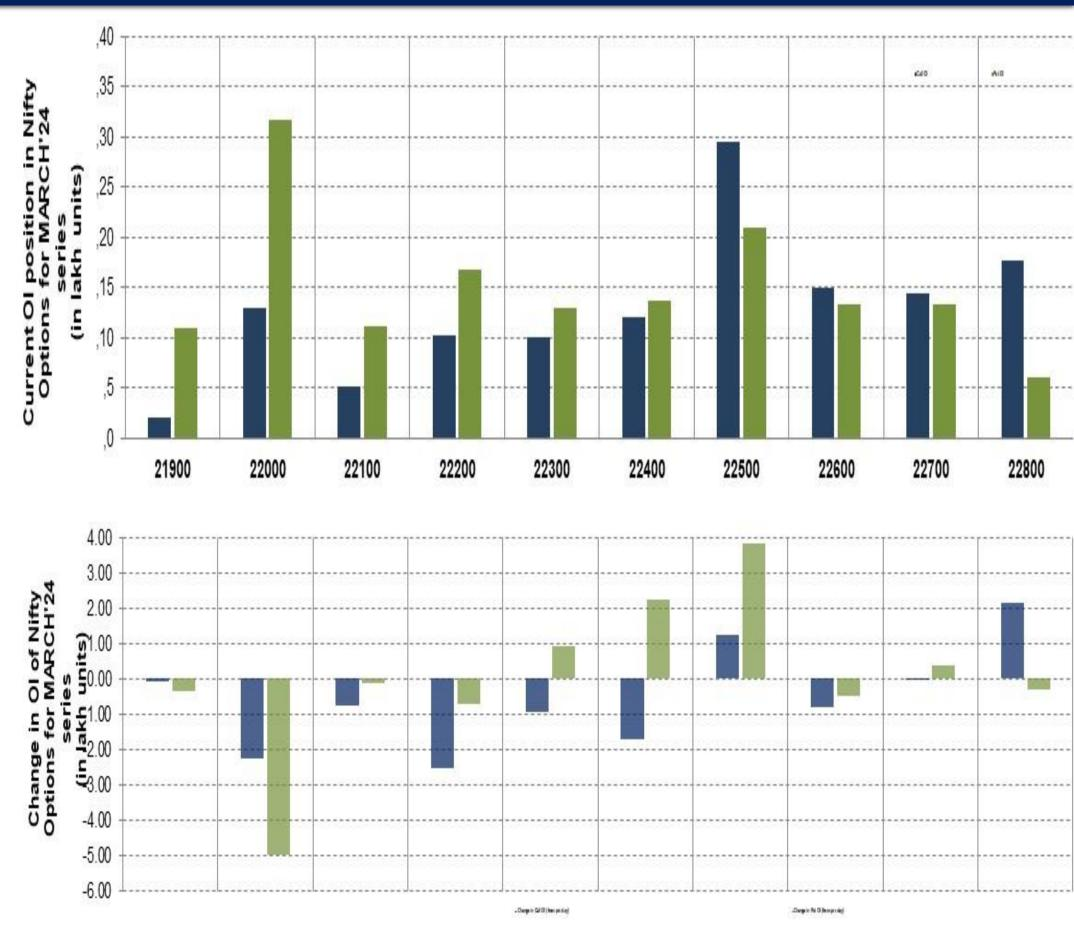
BANK NIFTY FUTURES







NIFTY OPTIONS



- Most Active Nifty Call with an addition of 0.21 million in Open Interests is Strike Price of 22800
- Most Active Nifty Put with an addition of 0.38 millions in Open Interests is Strike Price of 22500
- Maximum Open Interest an outstanding was 2.93 millions for Calls at Strike Price of 22500
- Maximum Open Interest an outstanding was 3.16 millions for puts at Strike Price of 22000

Disclaimer



The Information provided by SMS or in newsletter or in any document has been prepared by Shah Investor's Home Ltd (SIHL). The Information provided by SMS or in newsletter does not constitute an offer or solicitation for the purchase or sale of any financial instrument or as an official confirmation of any transaction. The information contained herein is from publicly available data or other sources believed to be reliable, but we do not represent that it is accurate or complete and it should not be relied on as such. SIHL or any of its affiliates/ group companies shall not be in any way responsible for any loss or damage that may arise to any person from any error in the information contained in this report or SMS. This Information provided by SMS, reports or in newsletter is provided for assistance only and is not intended to be and must not alone be taken as the basis for an investment decision. The user assumes the entire risk of any use made of this information. Each recipient of this Information provided by SMS, report or in newsletter should make such investigation as it deems necessary to arrive at an independent evaluation of an investment in the securities of companies referred to in this information provided by SMS, report or in newsletter (including the merits and risks involved), and should consult his own advisors to determine the merits and risks of such investment. The investment discussed or views expressed may not be suitable for all investors. This information is strictly confidential and is being furnished to you solely for your information.

The information should not be reproduced or redistributed or passed on directly or indirectly in any form to any other person or published, copied, in whole or in part, for any purpose. The information provided by report or SMS is not directed or intended for distribution to, or use by, any person or entity who is a citizen or resident of or located in any locality, state, country or other jurisdiction, where such distribution, publication, availability or use would be contrary to law, regulation or which would subject SIHL and affiliates/ group companies to any registration or licensing requirements within such jurisdiction. The distribution of this Information provided by SMS or in newsletter in certain jurisdictions may be restricted by law, and persons in whose possession this Information provided by SMS or in newsletter comes, should inform themselves about and observe, any such restrictions. The information given or Information provided by SMS, report or in newsletter is as of the date of the issue date of report or the date on which SMS provided and there can be no assurance that future results or events will be consistent with this information. This information is subject to change without any prior notice. SIHL reserves the right to make modifications and alterations to this statement as may be required from time to time. However, SIHL is under no obligation to update or keep the information current.

Nevertheless, SIHL is committed to providing independent and transparent recommendation to its client and would be happy to provide any information in response to specific client queries. Neither SIHL nor any of its affiliates, group companies, directors, employees, agents or representatives shall be liable for any damages whether direct, indirect, special or consequential including lost revenue or lost profits that may arise from or in connection with the use of the information. Past performance is not necessarily a guide to future performance. The disclosures of interest statements incorporated in the Information provided by SMS, report or in newsletter are provided solely to enhance the transparency and should not be treated as endorsement of the views expressed in the report. The analyst for this report certifies that all of the views expressed in this report accurately reflect his or her personal views about the subject company or companies and its or their securities, and no part of his or her compensation was, is or will be, directly or indirectly related to specific recommendations or views expressed in this report.